2018-10-13 Paris October evening dance

1 **WELL DONE JACK** J32 · 3/4L

RSCDS XXIX 3 · Crib: E-cribs · Diagram: Keith Rose's Diagrams

- 1c+2c dance BtoB; 11/2 RH turn
- 9_ 1c+2c dance BtoB; half R&L
- 2c+1c+3c set twice; turn RH 17-
- 1c down between 3c, cast up; up 25between 2c, cast off to 2pl place

WELL DONE JACK 8x32 J									
1 2 D	1 2 T _{R1¹₂}	1 _x 2 _x	1 _x 2 _x	213 S 2 T R	2 3 1 N 2 3				
Walsh, 1719, RSCDS Book 29.3 3C/4C longwise set									

2 **BROADFORD BAY** R32 · 3/4L

Anne Grant: The Leaflet Dances with Music · Crib: E-cribs · Diagram: Keith Rose's Diagrams

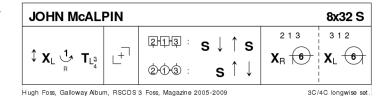
- 1c (leading)+2c (dance up to begin), dance between 3c, cast up and dance to top, and 1c cast off (to 2,1,3)
- 2c+1c+3c G-Chain (2c cross to start). 9finish 2M & 1W facing out (2,1,3)
- 17-2W+1M turn RH 11/2 while (4) 2M+1W chase ½ round cclw; 2W+1M chase ½ round clw to 1W/2M places while (4) 2M+1W turn LH 1¼ to face P on 2diagonal
- 2c+1c diagonal Reel4 (to 2,1,3) 25-

BROADFORD BAY 8x32 R CHAIN Anne Grant, 1990, RSCDS Leaflet 32

JOHN MCALPIN S32 · 3/4L 3

Hugh Foss: Magazine Dances 2005-2009 · Crib: E-cribs · Diagram: Keith Rose's Diagrams

- 1c advance and touch RH {1}, retire {1} cross LH; lead down RH (2c up) | turn LH to face 1cnrs
- 9– Turn CPCP (to 2,1,3)
- 2W+1W+3W set, advance; retire, and 17– set, while{} 2M+1M+3M stand | set; A&R

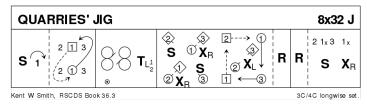


All cross RH | ½ circle6 L; All cross LH | ½ circle6 R (to 2,1,3) 25-

J32 · 3/4L 4 **QUARRIES' JIG**

Kent W Smith: RSCDS XXXVI 3 · Crib: E-cribs · Diagram: Keith Rose's Diagrams

- 1c set | cast (2c up); ½ Fig8 Lsh round 1cnr (2,1x,3)
- 9-1M+2c and 1W+3c Lsh Reels3 across. at end 1c LH turn to face 1cnrs
- 17-1c+1cnrs change places RH while{2} 2cnrs set | centre dancers change



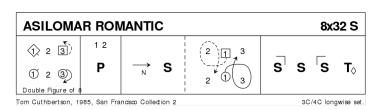
places LH while{2} the others chase clw one position; repeat from new positions

Repeat from new positions, but to finish 1c turn LH to 2plx; 2c+1c+3c set | 1c cross RH. 25-

5 ASILOMAR ROMANTIC S32 · 3/4L

Tom Cuthbertson: San Francisco Collection Volume 2 · Crib: E-cribs · Diagram: Keith Rose's Diagrams

- 1– 1c+3c DblFig8 round 2c, to begin 1c crosses down, 3c casts up
- 9- 1c+2c Poussette
- 17- 1c dance in and down one and face P (2c up) | set; dance Rsh round 4cnr to face 1cnr
- **25** SetH&G (to 2,1,3)



6 SLEEPY MAGGIE R32 · 3/4L

Alexander Bowman: RSCDS XI 5 · Crib: E-cribs · Diagram: Keith Rose's Diagrams

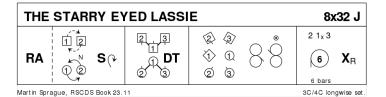
- 1- 1c+2c circle4 to the left; 1c set | cast off (2c up)
- **9–** 1c+3c RHA; LHA, 1c finish facing 1cnrs
- 17- 1c set to and turn corners, finish facing 1cnrs
- **25** Reels3{6} with cnrs (Lsh to 1cnr), 1c cross RH (2,1,3).

SLEEPY MAGGIE 1 3 RA LA ST Alexander Bowman, 1755, RSCDS Book 11.5 SLEEPY MAGGIE 3C/4C longwise set.

7 THE STARRY EYED LASSIE J32 · 3/4L

Martin Sprague: RSCDS XXIII 11 · Crib: E-cribs · Diagram: Keith Rose's Diagrams

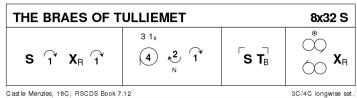
- 1- 1c+2c RHA; 1c cast off while{2} 2c dance to top | 1c set advancing swiveling R to finish BtoB facing own sides for
- **9** DTr, finish with a petronella to between end couples facing 4cnr
- **17–** Rsh Reels3 across (to 2,1x,3)
- **25–** 2c+1c+3c circle6 L {6} | 1c cross RH



8 THE BRAES OF TULLIEMET \$32 \cdot 3/4L

RSCDS VII 12 · Crib: E-cribs · Diagram: Keith Rose's Diagrams

- 1- 1c set | cast off (2c up) ; cross RH | cast off (3c up) (2,3,1x)
- 9- 3c+1c circle4 L, to sidelines; 1c dance to the top | cast off to face 1cnrs (3c down)
- 17– 1c set to and turn corners
- **25** Reels3{6} on the sides (Lsh to 1cnr) | 1c cross over (2,1,3)

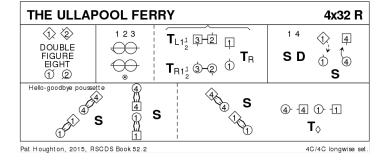


3C/4C longwise sec

9 THE ULLAPOOL FERRY R32 · 4/4L

Pat Houghton: RSCDS LII 2 · Crib: MiniCribs · Diagram: Keith Rose's Diagrams

- 1-8 1s+2s dance Double Fig 8 (1s cross down, 2s dance up). 2s end facing out
- **9-12 1/2** mirror reels of 3 on sides (1s in/down to start). 2s face out
- **13-16** 1s turn RH **while** 2s+3s turn 1.1/2 on sides (Ladies LH, Men RH) 2 3 1 4
- 17-24 1s+4s set, dance DoSiDo; 1M & 4L set on sides **while** partners set advancing to face partner on diagonal
- 25-32 1s+4s dance "Hello-Goodbye Poussette":



25-26 All set moving on 2nd step into lines across (1M+4L BtoB)

27-28 Repeat, moving on 2nd step into diagonal lines between 3L & 4M place (1L+4M BtoB)

29-30 Repeat, moving on 2nd step into line up/down (4L+1M BtoB)

31-32 4s+1s drop hands & petronella turn to sides 2 3 4 1

10 WAVERLEY J48 · 3/4L

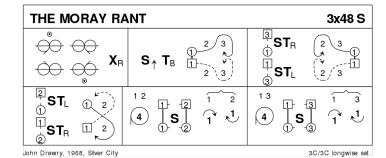
Button and Whittaker: RSCDS XV 12 · Crib: E-cribs · Diagram: Keith Rose's Diagrams

- 1- 1W followed by 2W+3W chase cclw behind 1M+2M+3M to places
- 9– 1M followed by 2M+3M repeat clw round the W
- 17– 1c facing 2c set | change place RH; set | change place LH ready for
- WAVERLEY/FERGUS McIVER 8x48 J MEN 1 2 1-2-3 1- -2 2- -1 2 1 1 3 Ρ DT R 1)- -(2) 2-1 S XR S XL Button and Whittaker, 1812, RSCDS Book 15.12 3C/4C longwise set
- 25- 1c+2c Poussette, 1c finish BtoB in the middle facing own side for
- 33- DTr, 1c finish facing W side NHJ 1W above 1M
- 41– 1c dance out between 2W & 3W, 1W casts up and 1M casts down, meet in the middle; cast as before, between 2M & 3M, finish in 2pl

11 THE MORAY RANT \$48 \cdot 3/3L

John Drewry: Silver City Book of SCD · Crib: E-cribs · Diagram: Keith Rose's Diagrams

- 1- Inveran reels(6) (1c cross down from top, cross up from bottom) | 1c cross RH to (1x,2,3)
- 9- 1c set advancing | turn BH; dance down between 2c, cast behind 3c, finish BtoB between 3c facing opp. side
- 17– 1M+3W & 1W+3M set & turn EH ¾ (1c start out between 2c and 3c); 1c dance up, cast up behind 2c, finish BtoB between 2c facing opp. side



- 25- 1M+2W & 1W+2M set & turn EH ¾ (1c start out between 2c and 3c); 1c ½Fig8 round 2c to (1,2,3)
- 33– 1c+2c Circle4 L; 1c facing 2c NHJ set and 1c face up | 1c cast off while{2} 2c lead up (2,1,3)
- **41–** 1c+3c repeat [33-40] to (2,3,1)

12 THE HIGHLANDMAN'S UMBRELLA R32 · 4S

Anna Campbell Holden: Collins Pocket Reference: Scottish Country Dancing · Crib: E-cribs · Diagram: Keith Rose's Diagrams

- 1- All C in promhold A&R; all W cast behind P and dance one place clw.
- 9– All new pairs in promhold A&R; all M men cast behind P and dance one place cclw.
- 17- All set to new partner, 1M+3M cross LH; 2M+4M cross LH, all set to own P.
- 25- All circle8 and back.

THE HIG	4x32 R					
ALL □	ALL ○	1 3 2 2 4 S 4	13 X L	24 X L	ALL S	1 1 4 2 4 8 2 3 3
Anna Holden, Coll	4C/4C square set					