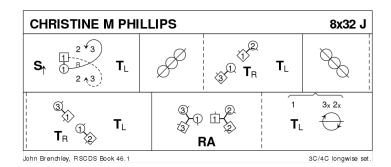
Paris Branch 35th anniversary evening dance

1 **CHRISTINE M PHILLIPS** J32 · 3/4L

John Brenchley: RSCDS XLVI 1 · Crib: MiniCribs · Diagram: Keith Rose's Diagrams

- 1-8 1s set advancing & lead down below 3s crossing 1s cast to 2nd place opp sides & turn LH to face 1st corners
- 9-16 1s dance 1/2 reel of 4 with 1st corners, 1s turn 3rd corners (pstn) RH & turn LH to face 2nd corners
- 17-24 1s dance 1/2 reel of 4 with 2nd corners, 1s turn 4th corners (pstn) RH & turn LH to Man facing up Lady down

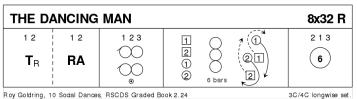


1M+3s (at top) also 1L+2s dance RH 25-32 across, 1s turn LH to 2nd place own sides while 2s+3s chase 1/2 way clockwise

2 THE DANCING MAN R32 · 3/4L

Roy Goldring: A Second Book of Graded Scottish Country Dances · Crib: MiniCribs · Diagram: Keith Rose's Diagrams

- 1s & 2s turn RH once round & dance 1-8 RH across once round
- 9-16 1s+2s+3s dance RSh reels of 3 on own sides. 1s & 2s continue reels & loop round at top to 2M facing 1M & 2L facing 1L (1M+2L BtoB in middle)



- 1s+2s dance 3/4 reel of 4 across (2M & 1L pass LSh end bar 22) then pass partners RSh to 17-24 progressed places own sides (2 1 3)
- 2s+1s+3s circle 6H round & back 25-32

3 THE SPIRIT OF THE DANCE S32 · 3/4L

Irene Paterson: T.A.C. 50th Anniversary Collection · Crib: MiniCribs · Diagram: Keith Rose's Diagrams

1s+2s dance a Tourbillon: 1-8

1-4 1s & 2s 1/2 turn ptnrs 2H, 1M & 2L lead ptnrs by nearer hand 1 place cl'wise to end 1s on Ladies side & 2s Men's side. 1s set to 2s 5-8 1s & 2s 1/2 turn ptnrs 2H & lead ptnrs on 1 place clockwise & 2s+1s cross RH to own sides

- 1s cast to right on own sides & pass 9-16 RSh in middle of set, cast to right again & pass RSh to end in 2nd place on opposite side.
- 17-28 2s+1s+3s dance 3 couple R&L
- 1s turn 1.1/2 times to 2nd place own sides. 2 1 3 29-32

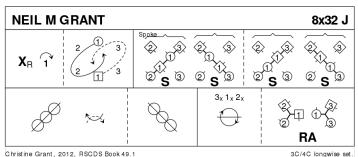
$\begin{array}{c ccccccccccccccccccccccccccccccccccc$	THE SPIRIT OF THE DANCE							8x32 S
$\begin{array}{c ccccccccccccccccccccccccccccccccccc$	12		HQ		\uparrow (1)- \langle 1/	$\mathbf{\hat{f}}$		
$\begin{array}{c ccccccccccccccccccccccccccccccccccc$	1 bar		⊦⁄⊉ ¦ S ¦		2 12/ 1 bar	↓ ∧ R	2	
		21-3	ALL	1.2-	2 A	LL 🖲 🗄	0-1	1 _x
	X _R	X ∟ ⊇ -1) 3€	X R	X ∟ 33 ≀	X ا	K _R) ⊡-@	(_)	T _{B1¹₂}



4 **NEIL M GRANT** J32 · 3/4L

Christine Grant: RSCDS XLIX 1 · Crib: MiniCribs · Diagram: Keith Rose's Diagrams

- 1-8 1s cross RH, cast (2s step up). 1s dance 1/2 Figs 8 (1M round 2s, 1L round 3s) & join LH giving RH to 1st corners
- 9-16 2s+1s+3s dance The Spoke: 1s Bal-in-Line with 1st corners, then 2nd, 3rd & 4th corners. 1s finish facing 1st corners
- 17-24 1s dance 1/2 diagonal reel of 4 with 1st corners, pass RSh, dance 1/2 diagonal



Christine Grant, 2012, RSCDS Book 49.1

CRAIGLEITH

13

머

24

R

16 bars

2 2

4 4

Roy Goldring, Graded and Sodal Dances 2, RSCDS Graded Book 3.6

1

\$

山

2 2

4 4

S

RA

-3

reel of 4 with 2nd corners to finish in 2nd place, opp sides facing clockwise 25-32 3s+1s+2s dance clockwise 1/2 way round. 1M+3s &1L+2s dance RH across

R88 · 4S 5 CRAIGLEITH

Roy Goldring: A Third Book of Graded Scottish Country Dances · Crib: MiniCribs · Diagram: Keith Rose's Diagrams

13

RL

Ý2 ②

4.4

1

3;

- 1s+3s dance R&L 1-8
- 1s+3s dance Ladies' Chain 9-16
- 17-32 2s+4s repeat bars 1-16
- All Ladies Adv+Ret for 2 steps & dance 33-40 RH across to places facing out
- All Ladies dance clockwise round 41-48 outside of set
- 49-56 All Men Adv+Ret for 2 steps & dance LH across to places facing out
- All Men dance anticlockwise round set 57-64
- 1s+3s Promenade anticlockwise round inside of set & set facing in 65-72
- 2s+4s Promenade clockwise round inside of set & set facing in 73-80
- All circle 8H round & back 81-88

THE CRAMOND WEDDING S32 · 3/3L 6

Roy Goldring: 15 Social Dances · Crib: MiniCribs · Diagram: Keith Rose's Diagrams

1-8 1s cross down to 2nd place opp sides (no hands) 1M faces out/down, 1L out/up & 2s+1s+3s dance reels of 3 (1s pass 1st corners RSh to start). 1s end facing 1st corners

	312
	A 1

9-12 1s set to 1st corners & turn 2H opening out into lines of 3 across (1L between 2s & 1M between 3s) 1s+corner NHJ make an arch

1s+2s+3s cross up/down 2L/3M dancing under arches made by 1s+corners, 1s turn 1st corners 13-16 2H onto sides 3 (1) 2

- 17-24 1s dance RH across (1M+3s at top & 1L+2s at bottom), 1L crosses up between 3s & casts to 2nd place own side as 1M crosses down between 2s & casts to place
- 25-32 3s+1s+2s dance Allemande ending with 1s casting to 3rd place as 3s dance up to 2nd place

88 R

Ο

LA

Ο

1

2-Q

S

(4)--4

3 (8)

3

4C/4C square set

3

3

\$4

7 ELLIE'S JIG J32 · 3/4L

Melbourne Briscoe: Slip Knot Collection plus 7 More · Crib: MiniCribs · Diagram: Keith Rose's Diagrams

- **1-8** 1L passes ptnr LSh & dances down behind Men, cross below 3s & dances up to pl **while** 2L (on bar 3) & 3L (on bar 5) pass ptnr LSh & follow to pl
- 9-16 Men repeat passing partners RSh
- ELLIE'S JIG 8x32 J lip Knot 1 2 1 2 🔨 ,3∢ 123 2x 1x 12 Ρ R KNOT LA (23/ (3) 123, 6 bars Start onStart or bar 5 M Briscoe, 1990, Slip Knot Collection 3C/4C longwise set
- 17-24 1s+2s dance the Slip Knot (usual Knot but end by passing Lady in front & dancing 1/2 LH across back to original places)
 25-32 1s+2s dance Poussette. 2 1 3

8 ALLTSHELLACH S32 · 2/4L

Elizabeth D Gilroy: RSCDS XXIII 2 · Crib: MiniCribs · Diagram: Keith Rose's Diagrams

- 1-8 1s+2s set to partners, turn 2H & dance 1/2 Diamond Poussette
 9-16 1s followed by 2s lead down & back to
- original places (2s dividing & turn in behind 1s)
- **17-24** 1s+2s dance reel of 4 across (1L & 2M passing LSh to start)

25-32 1s+2s dance Tournee: 1s+2s dance into prom hold (Men with prtnr on right, 1s face M's side & 2s L's side), couples 1/2 wheel anticl'wise & Men turn Ladies into middle, both couples turn 1.1/2 times (2s RH, 1s LH) & dance out to places

ALLTSHELLACH

1 2

₽

12

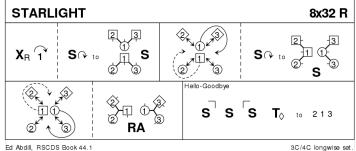
S T_B

^e12

9 STARLIGHT R32 · 3/4L

Ed Abdill: RSCDS XLIV 1 · Crib: MiniCribs · Diagram: Keith Rose's Diagrams

- **1-8** 1s cross RH, cast 1 place, PdB in turn right about to face opposite sides & set as double triangles
- **9-16** 1s dance out, cast round 1st corners into centre **while** 2s+3s Adv+Ret diagonally, 1s PdB towards each other& turn right about to face up/down & set as double triangles



17-24 1s dance up/down, cast to right to 2nd place own sides **while** 2s+3s Adv+Ret,

1s dance RH across (1L with 2s & 1M +3s) end facing 1st crnrs

25-32 1s dance 'Hello-Goodbye' setting ending with petronella turn to 2nd places

INTERVAL

8x32 S

12

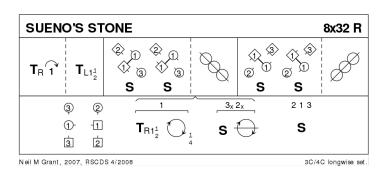
2-2 I-I

(fi)

10 SUENO'S STONE R32 · 3/4L

Neil M Grant: Magazine Dances 2005-2009 · Crib: MiniCribs · Diagram: Keith Rose's Diagrams

- **1-8** 1s turn RH & cast 1 place, 1s turn LH 1.1/2 times to face 2nd corners (side by side holding LH)
- **9-16** 1s set to 2nd corners & turning inwards set to 4th corner, 1s dance 1/2 reel of 4 with 4th corners & end facing 1st corners (holding LH)
- 17-24 1s set to 1st corners & turning inwards set to 3rd corner, 1s dance 1/2 reel of 4 with 3rd corners & end in middle facing partner (1M down, 1L up)



- 25-28 2s+3s set & dance on clockwise 1 place while 1s turn RH 1.1/2 times to end 1L between 2L+3L (at top) & 1M between 2M+3M
- 29-32 All chase on 1 place to own sides & set. 2 1 3

11 LES REMPARTS DE SÉVILLE J32 · 3/4L

Aliénor Latour: RSCDS 50 2 · Crib: MiniCribs · Diagram: Keith Rose's Diagrams

- **1-8** 1s set, cast (2s step up bars 3-4), 1s dance 1/2 Figs 8, 1L round 2s, 1M round 3s
- 9-16 1s turn LH to face 1st corners & dance set to corners & partner ('Hello-Goodbye') to end 1M between 2s facing down, 1L between 3s facing up
- 17-24 2s+1s+3s Set+Link, all set, all cross RH25-32 2s+1s+3s circle 6H round & back

.



Skillern: RSCDS XXI 7 · Crib: MiniCribs · Diagram: Keith Rose's Diagrams

- **1-8** 1s turn RH cast 1 place, turn LH & 1L casts up as 1M casts down to form lines of 3 across facing each other
- 9-16 1L+2s & 1M+3s set twice then 1s cast back to 2nd places & turn RH ending on own sides
- 17-24 2s+1s+3s set twice & turn partners 2H
- 25-32 2s+1s dance R&L

-3 ()		
T \ 2 * 3	^{2 1 3} S ₂ T _B	2 1 RL
	$\mathbf{S}_2 \stackrel{(1)}{=} \begin{bmatrix} 2 & 3 \\ 1 & 0 \\ 2 & 3 \end{bmatrix} \begin{bmatrix} 2 & 3 \\ 2 & 3 \end{bmatrix} \mathbf{T}_{R}$	$\begin{array}{c c} \mathbf{S}_{2} \bigoplus \left \begin{array}{c} \mathbf{S}_{1} \\ \mathbf{S}_{2} \\ \mathbf{S}_{3} \\ \mathbf{S}_{2} \end{array} \right \begin{array}{c} \mathbf{S}_{2} \\ \mathbf{S}_{3} \\ \mathbf{S}_{3} \\ \mathbf{S}_{4} \\ \mathbf{S}_{5} \\ \mathbf{S}_{5} \\ \mathbf{S}_{6} \\ \mathbf{S}_{6} \\ \mathbf{S}_{6} \\ \mathbf{S}_{7} \\ \mathbf{S}_{8} \\ \mathbf{S}_{6} \\ \mathbf{S}_{7} \\ \mathbf{S}_{8} \\ \mathbf{S}_{8}$

S32 · 3/4L

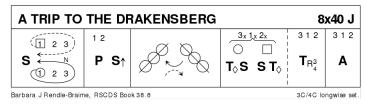
LES REMPARTS DE SÉVILLE 8x32 J $2_{x} 1_{x} 3_{x}$ 1_{λ} S S 巾 s S 1 6 T⊢ S S X_B & 2 ① Aliénor Latour, 2014, RSCDS Book 50.2 3C/4C longwise set

13 A TRIP TO THE DRAKENSBERG

J40 · 3/4L

Barbara J. Rendle-Braime: RSCDS XXXVIII 8 · Crib: MiniCribs · Diagram: Keith Rose's Diagrams

- 1-8 1s set, cast 2 places & dance up to top (end with 2s stepping in below 1s)
- 1s+2s dance Poussette (end with 1s 9-16 facing 1st corners)
- 1s dance 1/2 diagonal reel of 4 with 1st 17-24 corners, pass LSh & dance 1/2 reel



- with 2nd corners (1s end 2nd place opposite side) 3M+1M+2M petronella turn into centre & set while 3L+1L+2L set & petronella turn into centre, 25-32 all turn partners RH (end in Allemande hold)
- 3s+1s+2s dance Allemande 33-40

R32 · 3/4L 14 **BROADFORD BAY**

Anne Grant: The Leaflet Dances with Music · Crib: MiniCribs · Diagram: Keith Rose's Diagrams

- 1-8 1s followed by 2s dance down the middle, cast up round 3s on own sides, dance in & up to top, 1s casting to 2nd place
- 9-16 2s+1s+3s dance Grand Chain (2M & 1L end facing out)

BROADFORD BAY 8x32 R				
	2 1 3 CHAIN		$(1) (2)$ $T_{L1^{4}}$ $(1) (2)$	
Anne Grant, 1990, RSCDS Leaflet 32 3C/4C longwise set				

2L+1M turn RH 1.1/2 & dance 1/2 way round clockwise while 17-24 2M+1L dance 1/2 way round anticlockwise & turn LH 1.1/4 times to end facing partners

25-32 2s+1s dance diagonal reel of 4 ending on own sides with 1s in 2nd place. 2 1 3

15 **BOUNDARY COTTAGE** S32 · 4/4L

Mervyn C Short: Imperial Book of Scottish Country Dances - Volumes 4, 5 and More · Crib: E-cribs · Diagram: Keith Rose's Diagrams

3c & 4c start on opp sides

- 1---1c+2c & 3c+4c set | 1M+2W turn BH 3/4 to 2M/1W pl as 2M & 1W cast clw one while{2} 3c & 4c dance a symetric pattern : 2c+1c & 4c+3c Circle4 L (2,1,4x,3x)
- 2M+1M & 2W+1W & 4M+3M & 9--4W+3W change places BH | ¹/₂ parallel Reels4 | same persons change places BH (3x,4x,1,2)

BOUNDARY COTTAGE 3	3C & 4C cross on 2nd chord 4x32 S			
	214 _x 3 _x	2-1 4)3	
	4	΄ Τ _Β ↔	⊖ T _B	
	 	2-114	3	
	1 _x 2 _x 3 4	\rightarrow $4-$	1-4	
	RA		$\mathbf{T}_{R^1_2}$	
Mervyn Short, 12 SCDs (Short, 2009), Imperial Book 6.	09	4C/4C	longwise set.	

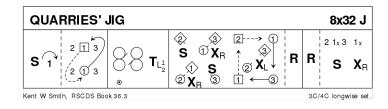
4C/4C longwise set

- 17--All M pass P Lsh | cast L to exchanged places ; all W pass opp M Rsh | cast R to exchanged places (1x, 2x, 3, 4)
- 1c+2c & 3c+4c ½ RHA (to 2,1,4x,3x) | 1c & 4c ½ Fig8 LHJ up/dn (to 2,1x,4,3x) | 1M+4W & 25--1W+4M change places RH (2,4,1x,3x)

16 QUARRIES' JIG J32 · 3/4L

Kent W Smith: RSCDS XXXVI 3 · Crib: MiniCribs · Diagram: Keith Rose's Diagrams

- **1-8** 1s set, cast 1 place & dance round 1st corners passing corners LSh
- **9-16** 1s dance reels of 3 across (1st Man with 2s & 1st Lady with 3s), 1s turn LH to face 1st corners
- 17-18 Centre dancers change with 1st corners RH while 2nd corners set



- **19-20** 1st corners (in centre) change places LH **while** new 1st & 2nd corners dance clockwise round to next corner place
- **21-24** Repeat the Fig in bars 17-20 from new places
- **25-32** Repeat 17-20 from new places, 1s end by turning LH to 2nd place on opposite sides, 2s+1s+3s set on sides & 1s cross back RH

17 CITY OF BELFAST S32 · 3/3L

Lucy Mulholland: RSCDS XLVIII 6 · Crib: MiniCribs · Diagram: Keith Rose's Diagrams

- **1-8** 1s dance 1/2 Fig of 8 round 2s, 1L+2M turn RH 1.1/4 times while 1M+2L turn LH 1.1/4 times & 1s end BtoB facing opp sides
- **9-16** 1s+2s dance reel of 4 across & 2s end in 1st places **while** 1s pass LSh to face 1st corners

CITY OF BELFAST 3x32 S					
$\begin{array}{c} \begin{array}{c} \begin{array}{c} \begin{array}{c} \begin{array}{c} \\ 1 \end{array} \\ \end{array} \end{array} \\ \begin{array}{c} \begin{array}{c} \\ 2 \end{array} \end{array} \\ \begin{array}{c} \begin{array}{c} \\ 1 \end{array} \\ \end{array} \\ \begin{array}{c} \end{array} \\ \end{array} \\ \begin{array}{c} \begin{array}{c} \\ 1 \end{array} \\ \end{array} \\ \begin{array}{c} \end{array} \\ \end{array} \\ \begin{array}{c} \begin{array}{c} \\ 1 \end{array} \\ \end{array} \\ \begin{array}{c} \begin{array}{c} \\ 1 \end{array} \\ \end{array} \\ \begin{array}{c} \end{array} \\ \end{array} \\ \begin{array}{c} \end{array} \\ \end{array} \\ \begin{array}{c} \end{array} \\ \begin{array}{c} \end{array} \\ \begin{array}{c} \end{array} \\ \begin{array}{c} \end{array} \\ \end{array} \\ \end{array} \\ \end{array} \\ \end{array} \\ \end{array} \\ \begin{array}{c} \end{array} \\ \end{array} $	200120	ହାଡ଼ା S S _{ହାଇ} X _R S	Espagnole		3 ¹ T R T L
Lucy Mulholland, 2007, Belf ast Diamond Jubilee Book, RSCDS Book 48.6					longwise set

17-24 1s set to 1st corner & 2nd corner ending (turning to right) between corners, all set & 1s cross RH25-32 1s+3s dance Espagnole:

25-26 1s+3s cross (Ladies lead across RH passing between Men) with Ladies changing places RH

27-28 1s+3s cross back (Men lead across RH between Ladies) with Men changing places RH **29-32** 3s turn RH as 1s turn LH to end 2 3 1

18 SLEEPY MAGGIE R32 · 3/4L

Alexander Bowman: RSCDS XI 5 · Crib: MiniCribs · Diagram: Keith Rose's Diagrams

- **1-8** 1s+2s circle 4H round to left, 1s set & cast 1 place
- **9-16** 1s+3s dance RH across & LH back (1s end facing 1st corners)
- 17-24 1s set & turn 1st corners, set & turn 2nd corners

 SLEEPY MAGGIE
 8x32 R

 4
 S
 1
 0
 0
 XR

 Alexander Bowman, 1755, RSCDS Book 11.5
 3C/4C longwise set.
 3C/4C longwise set.
 3C/4C longwise set.

25-32 1s dance reels of 3 on opposite sides giving LSh to 1st corners & cross to places