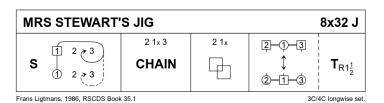
RSCDS Paris Branch - Bal du 14 mai 2022

Première partie

1 MRS STEWART'S JIG J32 · 3/4L

Frans Ligtmans: RSCDS XXXV 1 · Crib: E-cribs · Diagram: Keith Rose's Diagrams


- 1- 1c set | 1W casts, 1M following, round 3W, 1W dances up round 3M and 1M dances up the middle, 1c face 3c (2c up on 7-8) (2,1x,3)
- 9- 2c+1c+3c G-Chain (2c cross), 2M+1M finish facing out
- **17** 2c+1c L-Chain
- **25** 2c+1c+3c A&R; 1c turn RH 1½ to (2,1,3)



2 THE COUNTESS OF DUNMORE'S REEL R32 · 3/4L

Deirdre MacCuish Bark: RSCDS XLIX 12 · Crib: E-cribs · Diagram: Keith Rose's Diagrams

- 1-- 1c set | dance down (2c up) ; cast up round 3c | set advancing to face 1cnr
- 9-- 1c turn 1cnr RH, pass Rsh; turn 2cns RH, pass Rsh to face out in 2pl (cnrs dance for {4}) (2,1,3)
- 17-- [3C Chain Progression] 1c cast ¼ clw round set while 2c & 3c Turn RH ¾ | 2M+3W turn LH 1½ while{4} the others promenade clw ½ round set | 3c+2c turn RH ¾ while 1c dance clw to 2pl (3,1,2)
- 25-- all chase ½ way clw; set | cross RH (2,1,3)

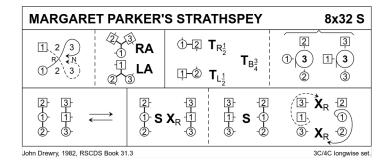


3C Chain Progression was earlier known as Chaperoned Chain Progression

3 MARGARET PARKER'S STRATHSPEY \$32 \cdot 3/4L

John Drewry: RSCDS XXXI 3 · Crib: E-cribs · Diagram: Keith Rose's Diagrams

- 1– 1c lead down crossing between 2c, cast off round 3c and NHJ up the middle; 1W LHA (and 1M RHA) with 1cnr+2cnr, 1c finish in 1plx facing out (1x,2,3)
- 9- 1c+2c change places on sides EH | 1c turn BH ¾ to finish facing down, 1M just above 2c and 1W (swivel R) just above 3c; 1M+2c & 1W+3c Circle3 left, into lines across facing down

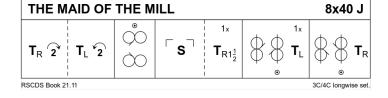


- 17- Lines of 3 dance down the middle, swivel R, dance up, finish line facing line
- **25–** Lines set | cross RH; set, 2c+3c cross back RH **while**{2} 1c cast to own side (2,1,3)

4 THE MAID OF THE MILL J40 · 3/4L

RSCDS XXI 11 · Crib: E-cribs · Diagram: Keith Rose's Diagrams

- 1- 1c turn RH | cast off 2 (2c+3c up); turn LH | cast back (2c+3c down)
- 9— Mirror Reels3 on opposite sides, 1c crossing down to start, 1c finish facing 1cnr and 2c in 1pl
- 17- 1c set to 1cnr | to 2cnr, finish on sides (2,1x,3); 1½ RH turn to 2pl (2,1,3)



- 25- 1M+3c & 1W+2c ½ Lsh Reel3 across; 1c turn LH to 2plx
- 33- 1M+3c & 1W+2c ½ Rsh Reel3 across; 1c turn RH to (2,1,3)

5 KARIN'S STRATHSPEY S32 · 3/4L

Derek Haynes: A Third Book of Graded Scottish Country Dances · Crib: E-cribs · Diagram: Keith Rose's Diagrams

- 1- 1c+2c the Knot
- 9- 1c set advancing towards 1cnrs, turn corner BH; open into circle4 L, ending with 1cnrs in places and 1W+2c & 1M+3c forming lines across
- 17– 1c repeat with 2cnrs, to finish between corners
- 25– Lsh Reels3{6} on opposite sides with cnrs | 1c cross to own side

KARIN'S STRATHSPEY 8x32 \$					
1 2	2 🖄 🕉	2 -3			
KNOT	\mathbb{Z}_{3} $\mathbb{T}_{B_{4}^{3}}$	1 4 1			
	S	②- 3			
⟨2 ⟩ 3	2 1 3				
2 S ③	$\begin{array}{c c} T_{B^{\frac{3}{4}}} & & \textbf{4} \\ & 2 & \boxed{1} & \boxed{3} \end{array}$	X _R			

Derek Haynes, 1991, Carnforth Collection 2, RSCDS Graded Book 3.9

3C/4C longwise set.

6 STARLIGHT R32 · 3/4L

Ed Abdill: RSCDS XLIV 1 · Crib: E-cribs · Diagram: Keith Rose's Diagrams

- 1- 1c cross RH | cast (2c up) ; 1c petronella into DTr position | all set as in DTr
- 9- 1c dance out and cast R round 1cnr to between end couple while{4} 2c+3c A&R diagonally; 1c petronella into DTr position (BtoB, M below W) | all set as in DTr
- 17- 1c dances between end couple and cast R round 4cnr while{4} 2c+3c A&R diagonally (to 2,1,3); Teapots R (1c RHA with couple on R), finish facing 1cnr

25– SetH&G (2,1,3)

Deuxième partie

7 CHRISTINE M PHILLIPS J32 · 3/4L

John Brenchley: RSCDS XLVI 1 · Crib: E-cribs · Diagram: Keith Rose's Diagrams

- 1- 1c set adv. and join RH | lead down (2c up) , cross below 3c, cast up and turn LH to face 1cnr
- 9- 1c+1cnrs ½ Reel4; turn 3cnr (pstn) RH | turn P LH to face 2cnr
- 17- 1c+2cnrs ½ Reel4; turn 4cnr (pstn) RH | turn P LH into
- 25- 3c+1M & 1W+2c RHA; 2c+3c chase clw ½ round while{4} 1c turn LH to (2,1,3)

		CHRISTINE M PHILLIPS 8x32				
$\mathbf{S}_{\uparrow} \stackrel{\stackrel{1}{1}}{\stackrel{1}{1}} \stackrel{\stackrel{2}{1}}{\stackrel{3}{1}} \mathbf{T}_{L}$	8	(3) ⁽²⁾ T _R	T_{L}	S		
T _R T _L	3 3 5 F	1 2 2	1 T _L	3x 2x		

ey, RSCDS Book 46.1 3C/4C longwise set.

8 THE CASTLE OF MEY R32 · 3/4L

John Walton: QE Diamond Jubilee Dances · Crib: E-cribs · Diagram: Keith Rose's Diagrams

- 1– Inveran Reels3 on the sides, 1c crossing down to start (1,2,3)
- **9–** 1c+2c DblFig8, 1c cross down to start
- 17- 1c lead down the middle and up, finishing for
- 25- 1c+2c Poussette

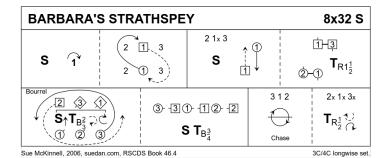
THE CAST	8x32 R			
Inveran ® Reels	\longrightarrow	① ② DOUBLE		12
\Rightarrow	\Leftrightarrow	FIGURE EIGHT ① ②		Р

John Walton, 2012, RSCDS QE Diamond Jubilee 3C/4C longwise set.

9 BARBARA'S STRATHSPEY \$32 \cdot 3/4L

Sue McKinnell: RSCDS XLVI 4 · Crib: E-cribs · Diagram: Keith Rose's Diagrams

- 1- 1c set | cast (2c up) ; ½ Fig8 L (2,1x,3)
- 9- All set | 1c cross Rsh; 1c+3cnr turn RH 1½ (to 1,2,3 on M side, 2,3,1 on W side)
- 17– 3C Bourrel: 2W+3M chase cclw half round to midline while{4} 1M+3W & 2M+1W set adv | turn BH ¾ and pivot R, all facing P on midline (3,1,2); All set | All C turn BH ¾ to sidelines
- 25- All chase clw ½ round; all turn P RH ½ and twirl R to (2,1,3)



10 THE BEES OF MAGGIEKNOCKATER

John Drewry: Thirty Popular Dances, Volume Two · Crib: E-cribs · Diagram: Keith Rose's Diagrams

- 1c cross RH | cast off (2c up); 1c+3c RHA, finish as pairs 1M+3W & 3M+1W facing out on W/M side in promhold
- Pairs+ 2c+4c Rsh 1/2 Reels3 on sides; 9_ pairs meet & take P in promhold for Lsh 1/2 Reels3 on sides
- 17-Meet and repeat (as pairs Rsh ½Reels3; with P Lsh ½Reels3)
- 25-1c (passing inside) turn 3c 1½ Easy Hand; 1c cross and passing inside turn 4c EH 1½ (to 2,3,4,1)

THE BEES OF MAGGIEKNOCKATER 4x32 J					
	1x 3	2 On (4)	(4) (2) (2) (3) (2) (4)		
X _R 1	RA	2 3 A C			
② (4) ② (1) ② (4)	(£)		$\begin{array}{c c} & & & & \\ \hline & & & & \\ \hline & & & & \\ \hline & & & &$		
John Drewry, 1975, Canadian Book, RSCDS Thirty Popular Dances Vol 2 4C/4C longwise s					

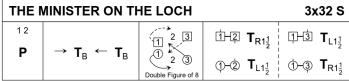
J32 · 4/4L

4C/4C longwise set

THE MINISTER ON THE LOCH S32 · 3/3L 11

Roy Goldring: Magazine Dances 2005-2009 · Crib: E-cribs · Diagram: Keith Rose's Diagrams

- 1c+2c Poussette
- 1c dance down 2 places, turn BH; 9dance up 2 places, turn BH, open upwards and face out
- 1c+3c DblFig8 round 2c, 1c casting, 3c 17crossing up to begin, 1c finish facing out for



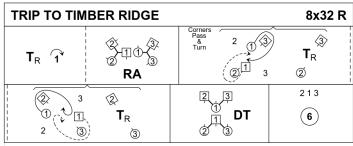
Roy Goldring, 24 Graded & Social Dances, RSCDS 4/2008, RSCDS Thirty Popular Dances Vol 2

1W+2W & 1M+2M turn EH 11/2; 1c+3c repeat (2,3,1) 25-

R32 · 3/4L 12 TRIP TO TIMBER RIDGE

Linda Henderson: RSCDS LII 12 · Crib: E-cribs · Diagram: Keith Rose's Diagrams

- 1c turn RH | cast (2c up) ; 1W+2c & 1M+3c RHA, 1c facing 1cnrs at end
- Corners Pass and Turn, on [16] 1c pull 9--Rsh back to finish BtoB in centre facing opposite side
- DTr, on [23-24] 1c Petronella turn to 17--2pl (2,1,3)
- Circle6 and back 25--



Linda Henderson, 2010, RSCDS Book 52.12

3C/4C longwise set