# https://my.strathspey.org/dd/list/45500/ (5 December 2023, 20:50)

## RSCDS Paris Branch - Bal du 27 janvier 2024

### 1 **STOP WORRYING AND HAVE FUN**

Anne Lanvin: The Paris Book of Scottish Country Dances, volume 2 · Crib: E-cribs · Diagram: Keith Rose's Diagrams

- All dance BtoB ; all turn P RH (1,2,3) 1-
- All chase clw  $\frac{1}{2}$  (to 3x, 2x, 1x); 1M 9– dances up while 1W casts up both to 1plx (3c+2c down) (1x,3x,2x)
- 1c+3c ½ RHA | 1c+2c ½ LHA (to 3,2,1x) 17-; 1M casts up while 1W dances up both to 2plx (2c down) | 1c turn P RH ½, 3c & 2c step in ready for (3,1,2)
- 25-3C Allemande (2.1.3)

### 2 THE SAILOR R32 · 3/4

RSCDS XXIV 4 · Crib: E-cribs · Diagram: Keith Rose's Diagrams

- 1-1c cross down RH (2c up) to 2plx and BiL with cnrs; 1c cast R into lines across | all set
- 9-All Reels3 across, Rsh to 1cnr, finishing (2,1x,3)
- 1c lead down | lead to the top; cross 17and cast to (2,1,3)
- 25-2c+1c R&L.

Note: [3-4] is NOT in DTr position.

### 3 **TEACHER'S CHOICE: TO BE SELECTED LATER** ?0 · ? Source unknown

### 4 THE KISSING BRIDGE R32 · 3/4L

Romaine Butterfield: RSCDS XLVII 9 · Crib: E-cribs · Diagram: Keith Rose's Diagrams

- 1-1c cast behind own lines and cast back
- 9-1c cross down into Mirror Reels3 on opposite sides (1x, 2, 3)
- 17-1c lead down, cross (M below W, who passes under M's arm); and up, 2c steps in for

25-	1c+2c Poussette

THE KISSING BRIDGE			8x32 R
	$\overset{\circ}{\circlearrowright}$	1x ← R ← W under M's arm	12 P
Romaine Butterfield, RSCDS Book	47.9		3C/4C longwise se

ine Butterfield, RSCDS Book 47.9

8x32 J

8x32 R

Anne Lanvin, 2019, Paris Book Vol 2

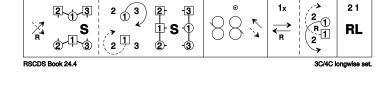
123

T<sub>R</sub>

123

D

123 1x 3x 1 2x 312 3 2 1 3 2 1 RA LA T<sub>R</sub>1 А 3 2 1 32 1 3C/4C longwise set.



THE SAILOR

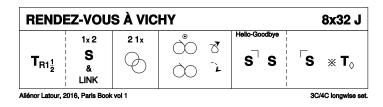
J32 · 3/4L

**STOP WORRYING AND HAVE FUN** 

### 5 **RENDEZ-VOUS À VICHY** $J32 \cdot 3/4I$

Aliénor Latour: The Paris Book of Scottish Country Dances, volume 1 · Crib: SCDDB Contributed Cribs & Diagrams · Diagram: Keith Rose's Diagrams

- 1-8 1s turn RH 1½ times, then 1s+2s dance Set+Link
- 9-16 2s+1s dance a Men's chain
- 2s+1s+3s dance reels of 3 on the 17-24 sides, 1s and 3s passing LSh to begin and 1s finish facing 1st corners. 1M pulling back right shoulder at the end



2s+1s+3s dance a Hello-goodbye setting, dancing a Petronella turn to 2nd place at the end. All 25-32 clap on bar 31.

#### 6 **MAY YARKER'S STRATHSPEY** S32 · 3/4L

Roy Goldring: RSCDS XLII 5 · Crib: E-cribs · Diagram: Keith Rose's Diagrams

- 1-1c cross RH and face out | 1c+3c <sup>3</sup>/<sub>4</sub> of a double fig8 round 2c, 3c crossing up to start (to 3,2,1)
- 9– 2c+1c cross RH to sideline | ½ RHA; 3c+1c repeat (to 1,3,2)
- 17-1c+3c circle4 L, finish 3c in the
- 25-3c+1c+2c the Knot (to 2,1,3)

### 7 **SLEEPY MAGGIE** R32 · 3/4L

Alexander Bowman: RSCDS XI 5 · Crib: E-cribs · Diagram: Keith Rose's Diagrams

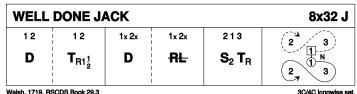
- 1-1c+2c circle4 to the left ; 1c set | cast off (2c up)
- 9-1c+3c RHA; LHA, 1c finish facing 1cnrs
- 17-1c set to and turn corners, finish facing 1cnrs
- 25-Reels3{6} with cnrs (Lsh to 1cnr), 1c cross RH (2,1,3).

### BREAK

### 8 WELL DONE JACK J32 · 3/4L

Nathaniel Kynaston: RSCDS XXIX 3 · Crib: E-cribs · Diagram: Keith Rose's Diagrams

- 1c+2c dance BtoB ; turn RH 11/2 1-
- 9– 1c+2c dance BtoB ; ½ R&L
- 17-2c+1c+3c set twice ; turn P RH
- 25-1c dance down between 3c, cast up; up between 2c, cast off to 2pl

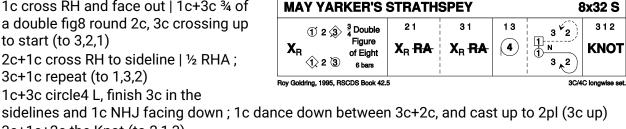


SLEEPY MAGGIE

S Ĩ

Alexander Bowman, 1755, RSCDS Book 11.5

(4)



13

RA

13

LA

S T<sub>B</sub>

312

8x32 R

 $\mathbf{X}_{\mathsf{R}}$ 

3C/4C longwise set.

### 9 THE HIGHLANDMAN KISSED HIS MOTHER $R32 \cdot 3/4I$

Miss Milligan's Miscellany of Scottish Country Dances · Crib: E-cribs · Diagram: Keith Rose's Diagrams

- 1-1c turn RH | cast off (2c up); turn LH 1½ to face 1cnrs
- 9-1c set to and turn corners, finish facing 1cnrs
- 17-Reels3{6} with corners. Lsh to 1cnr | 1c cross RH to own side (2,1,3)
- 25-2c+1c+3c circle6 and back

### SIBYLLE'S MOTHER S32 · 3/3L 10

Antoine Rousseau: The Paris Book of Scottish Country Dances, volume 2 · Crib: E-cribs · Diagram: Keith Rose's Diagrams

- 1c facing 2c set | change place RH ; 1c 1set | turn BH 1/2 and twirl to face 1 cnr
- 9-Set to and turn corners (2,1x,3)
- 17-Circle6 and back (2,1x,3)
- 1c ½ Fig8 R (M up, W down) finishing 25on 1diag. for ; 1c+3c 1/2 Poussette (2,3,1)

### 11 THE MONTGOMERIES' RANT R32 · 3/4L

Castle Menzies (18C): RSCDS X 1 · Crib: E-cribs · Diagram: Keith Rose's Diagrams

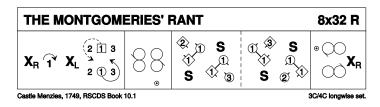
- 1-1c cross RH | cast off (2c up) ; cross LH | cast L (W up, M down)
- 9-2c+1W &1M+3c Rsh Reels3 across
- 1c NHJ set to 2W (swivel ½ inwards), 17set to 3M (veer L together), set to 3W (swivel ½ inwards), set to 2M (and face own 2cnr)

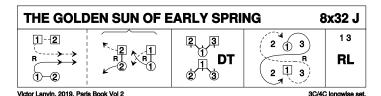


### 12 THE GOLDEN SUN OF EARLY SPRING

Victor Lanvin: The Paris Book of Scottish Country Dances, volume 2 · Crib: E-cribs · Diagram: Keith Rose's Diagrams

- 1-1c (+2c who dance up to follow) lead down; 2c (+1c following) lead up to 1pl while{4} 1c following cross to 2pl centre BtoB facing opposite sides (2,1x,3)
- 9-DTr. 1c finish as on [8] (2,1x,3)
- 1c cast off, meet, lead up to top, cross and cast off to 2pl 17-
- 1c+3c R&L (2,1,3) 25-





THE HIGHLANDMAN KISSED HIS MOTHER 8x32 R 213  $\propto$ ST 6  $\mathbf{T}_{\mathbf{R}}$ ĩ **T**L11 X<sub>R</sub>

1--2

S X<sub>R</sub>

1-2

SIBYLLE'S MOTHER

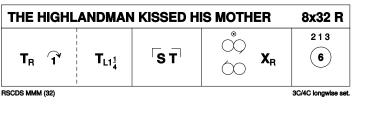
S T<sub>B<sup>1</sup></sub>

Antoine Rousseau, 2016, Paris Book Vol 2

0

 $J32 \cdot 3/4I$ 

S' T<sub>B</sub>'



ິ**S**່Τ<sub>Β</sub>

21x3

 $(\mathbf{6})$ 

3x32 S

3C/3C longwise set

2 ① 3

2 1 ´3 13

₽

### **13 THE BRAES OF TULLIEMET** S32 · 3/4L

RSCDS VII 12 · Crib: E-cribs · Diagram: Keith Rose's Diagrams

- 1- 1c set | cast off (2c up) ; cross RH | cast off (3c up) (2,3,1x)
- 9- 3c+1c circle4 L, to sidelines ; 1c dance to the top | cast off to face 1cnrs (3c down)
- THE BRAES OF TULLIEMET8x32 SS  $\widehat{1}^{*}$  X<sub>R</sub>  $\widehat{1}^{*}$  $\widehat{3}^{1x}$  $\widehat{5}$  T $\widehat{0}^{*}$  X<sub>R</sub>S  $\widehat{1}^{*}$  X<sub>R</sub>  $\widehat{1}^{*}$  $\widehat{4}^{*}$   $\widehat{2}^{*}$   $\widehat{1}^{*}$  $\widehat{5}$  T $\widehat{0}^{*}$  X<sub>R</sub>RSCDS Book 7.123C/4C longwise set.3C/4C longwise set.
- **17–** 1c set to and turn corners
- **25–** Reels3{6} on the sides (Lsh to 1cnr) | 1c cross over (2,1,3)

### **14 TEACHER'S CHOICE: TO BE SELECTED LATER** ?0 · ?

Source unknown